

Level 3 Title IX Investigator Training



Presenters - Jessica



Jessica L. Galanos

- Bricker & Eckler, Attorneys at Law, Columbus, Ohio
- Former Deputy Title IX Coordinator, Interim
 Title IX Coordinator, and litigator

Contact:

Bricker & Eckler

100 South Third Street Columbus, OH 43215 -4291 614.227.2341

jgalanos@bricker.com



Disclaimers



- We can't help ourselves we're lawyers
- We are not giving you legal advice consult with your legal counsel regarding how best to address a specific situation
- This training does not cover all of the basic subjects required for Title IX Investigators, institution-specific grievance procedures, policies, or technology.
- Use the chat function to ask general questions and hypotheticals
- This training is not being recorded, but we will provide you with a packet of the training materials to post on your website for Title IX compliance

Presentation Rules



- Questions are encouraged!
- "For the sake of argument..."
- Be aware of your own responses and experiences
- Follow-up with someone if you have questions and concerns
- Take breaks as needed



Posting These Training Materials?

- Yes!
- Your Title IX Coordinator is required by 34 C.F.R.
 §106.45(b)(10)(i)(D) to post materials to train Title IX personnel on its website
- We know this and will make this packet available to your institution electronically to post

Training Requirements for All TIX Team Members



- Definition of sexual harassment
- Scope of the institution's program or activity
- How to conduct an investigation and grievance process, including hearings, appeals, and informal resolution processes, as applicable, under YOUR policy

- How to serve impartially
 - Avoiding prejudgment of the facts
 - Conflicts of interest
 - Bias (use reasonable person/ "common sense" approach)
 - Not relying on sex stereotypes

Additional Training Requirements for Investigators



 Issues of relevance to create an investigative report that fairly summarizes relevant evidence



Aspirational Agenda



1:00-2:15	Introduction, Discussion of Stereotypes, Best
	Practices for Conducting Difficult Interviews

2:15-3:00 Review of Relevance & Prep for Facilitated Practice Session


3:00-3:15 Break

3:15-4:00 Practice Interview Session

4:00-5:00 Debrief of Practice Session, Capturing Feedback from Parties and Advisors, Managing the Evidence Review and Feedback Process

Non-Negotiable Principles Preamble, p. 30059





- The right of every survivor to be taken seriously, and
- The right of every person accused to know that guilt is not predetermined

The Investigator's Roles



1. The gatherer of all relevant evidence

2. The organizer of all relevant evidence



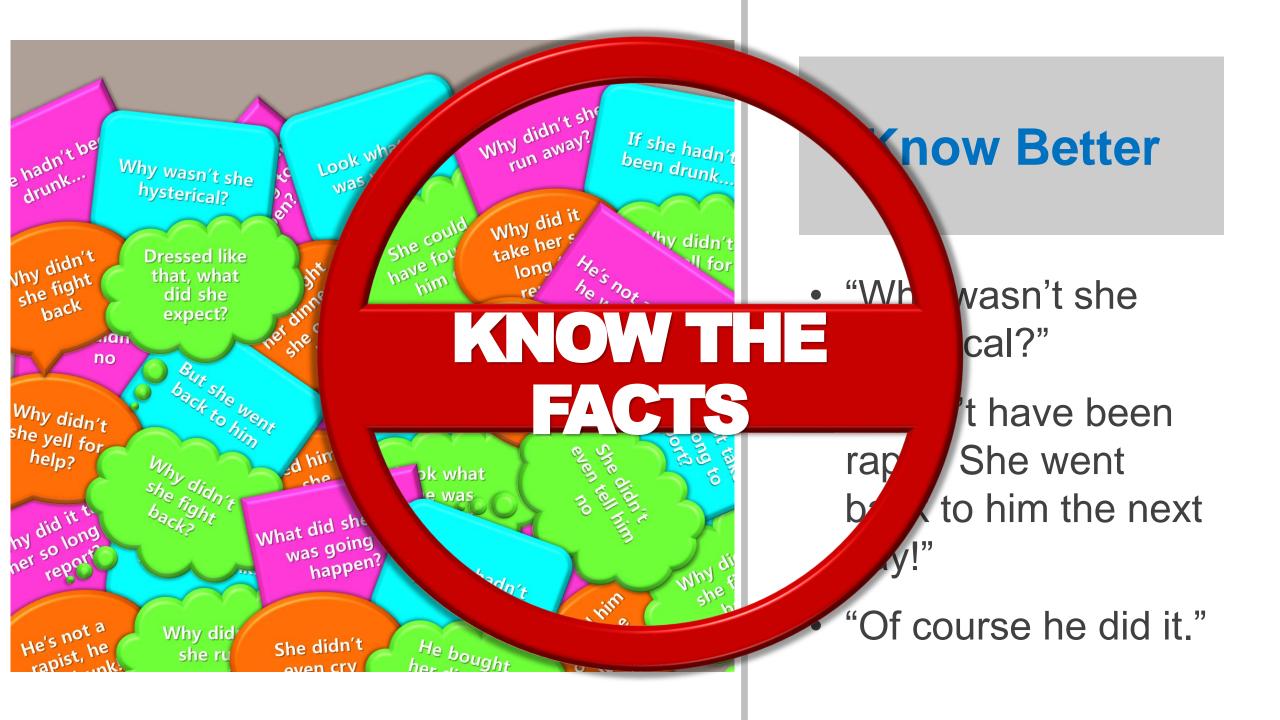
Myths and Stereotypes



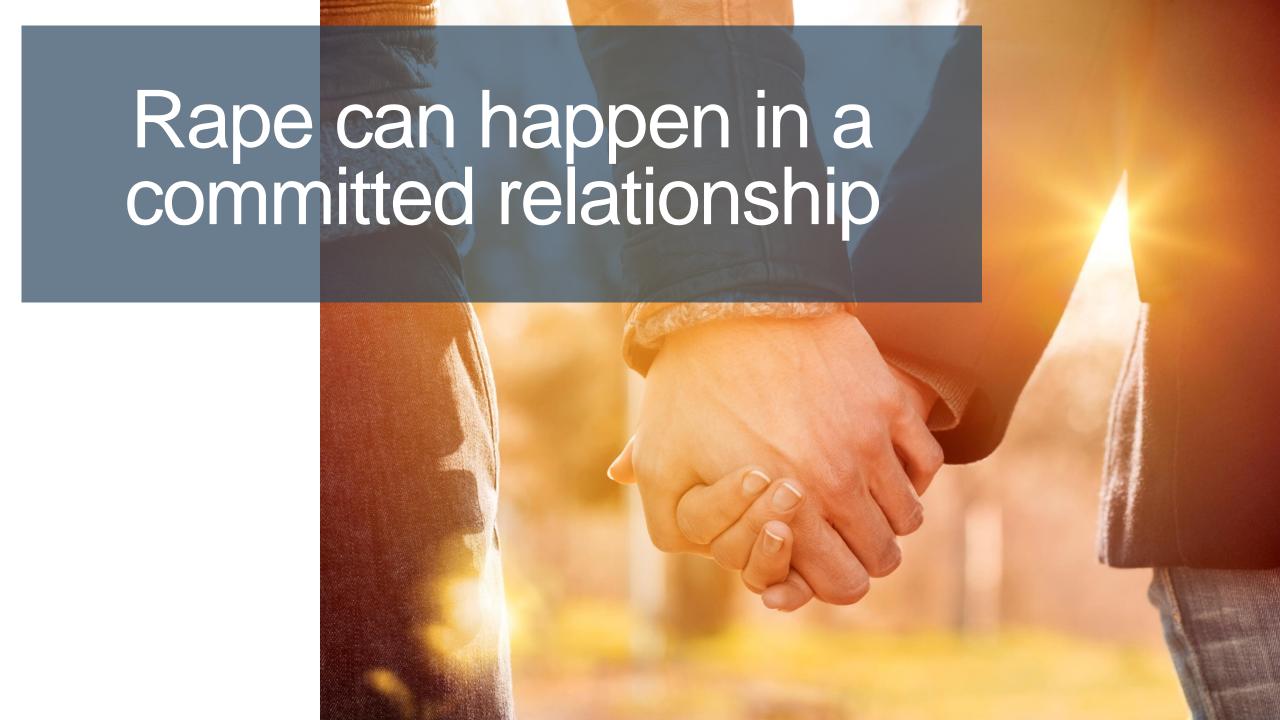


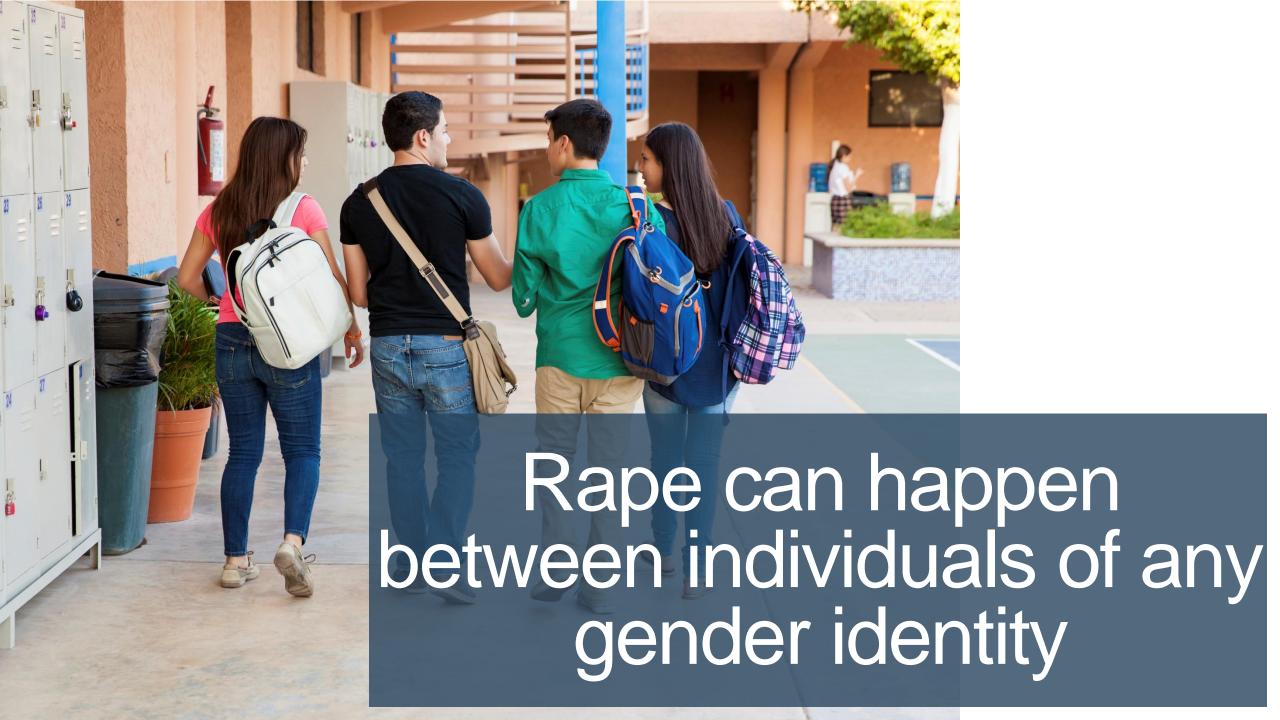
The Things People Say

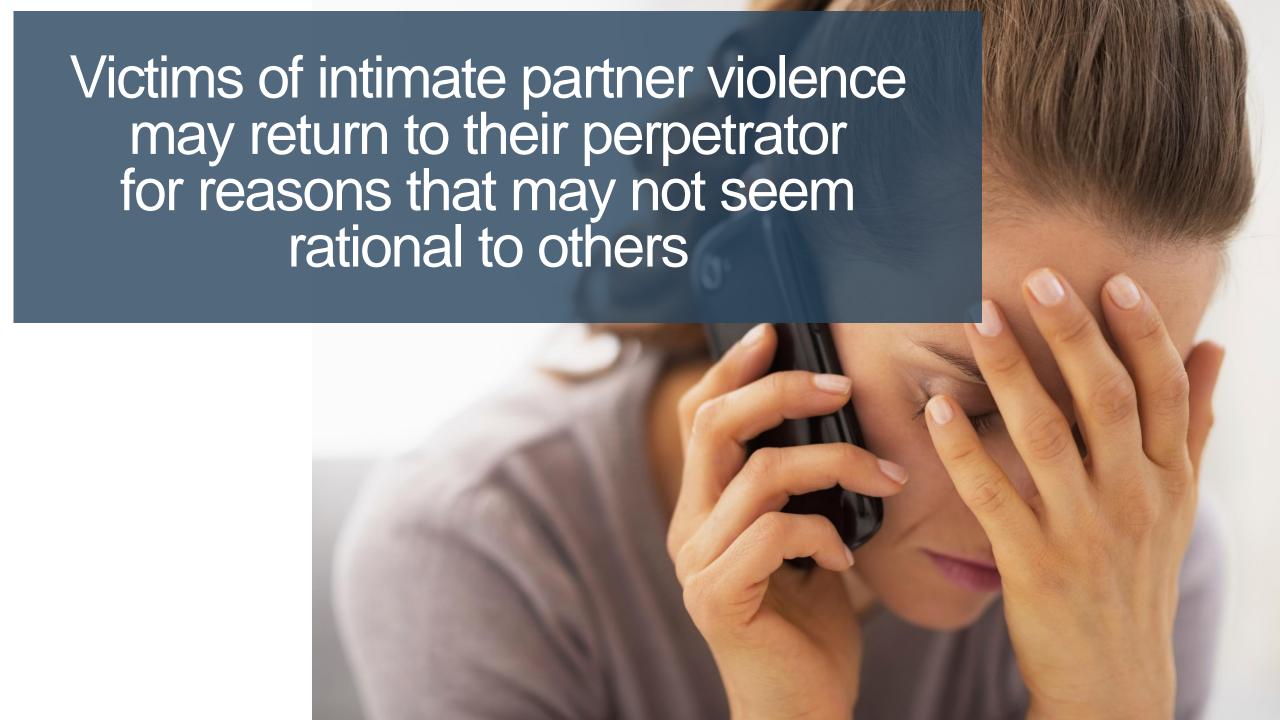
- "Why wasn't she hysterical?"
- "It can't have been rape. She went back to him the next day!"
- "Of course he did it."
- "If she hadn't been drunk..."



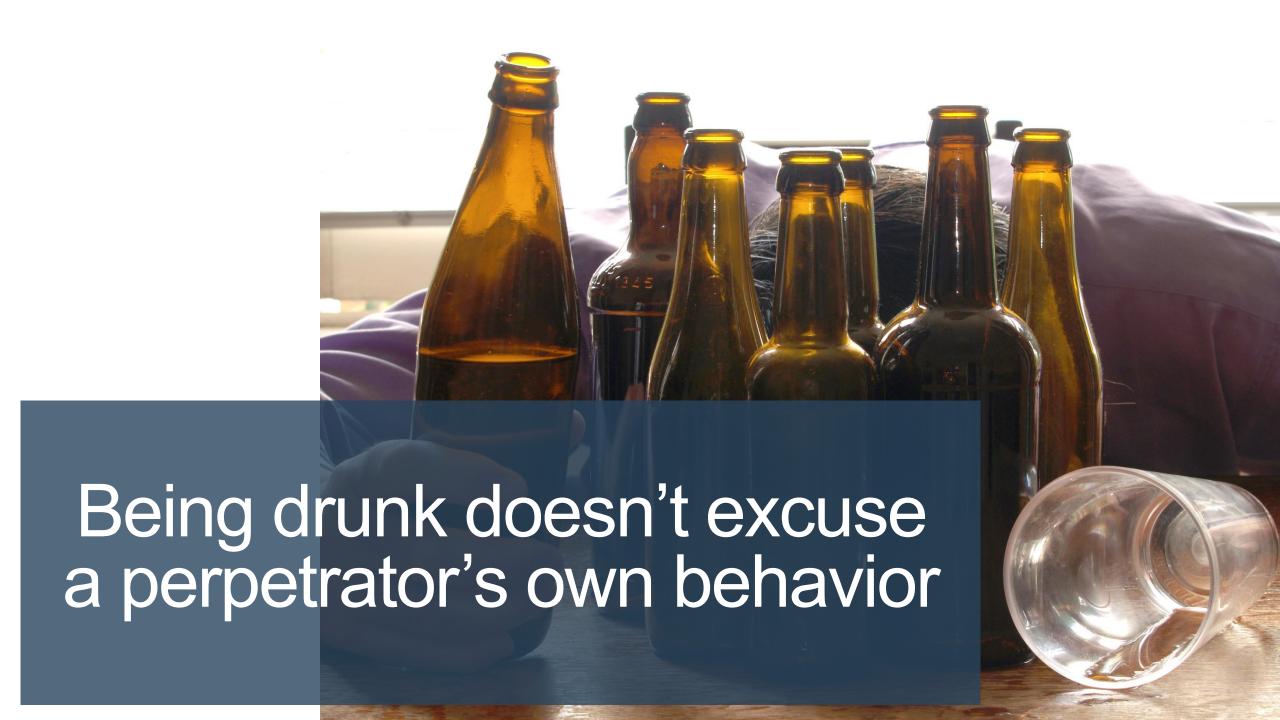


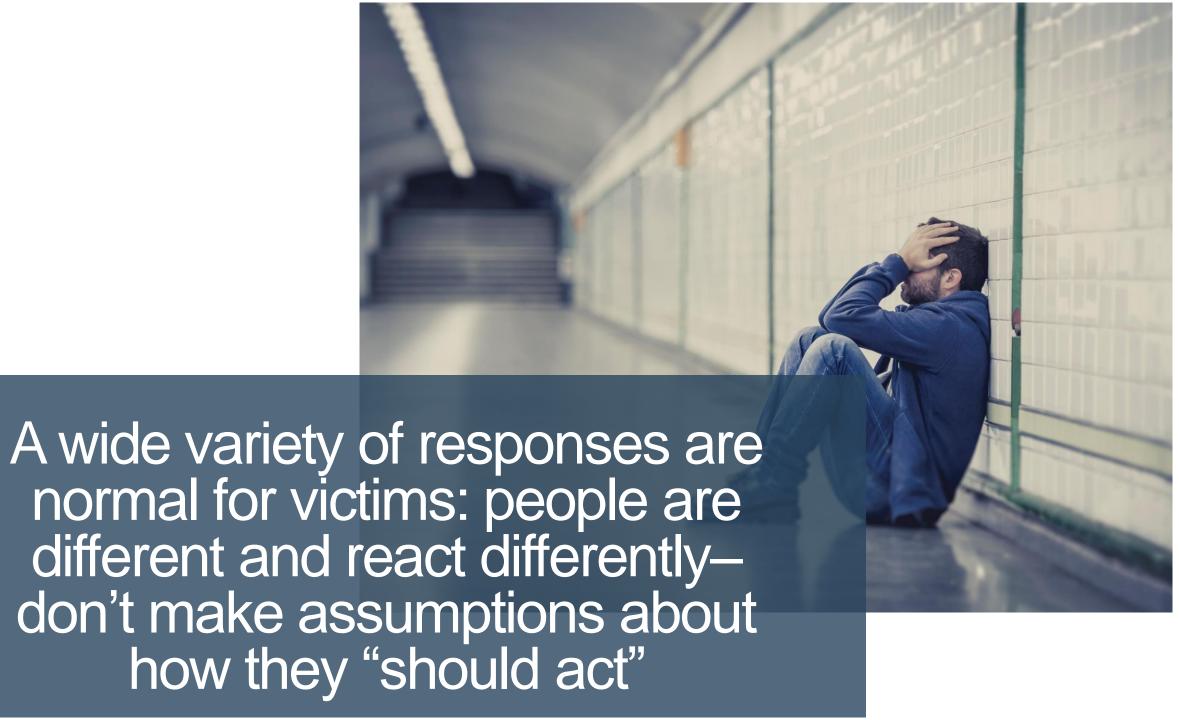














How people mentally process what happened to them affects the way the brain encodes and decodes memories of what occurred

Why it is Important to NOT make assumptions?



Why Don't People Tell Right Away

- The Preamble to the Title IX Regulations tell us:
 - Fear of retaliation
 - Fear of not being believed



Why Don't People Always Remember

• A party should not be "unfairly judged due to inability to recount each specific detail of an incident in sequence, whether such inability is due to trauma, the effects of drugs or alcohol, or simple fallibility of human memory" (Preamble, p. 30323)

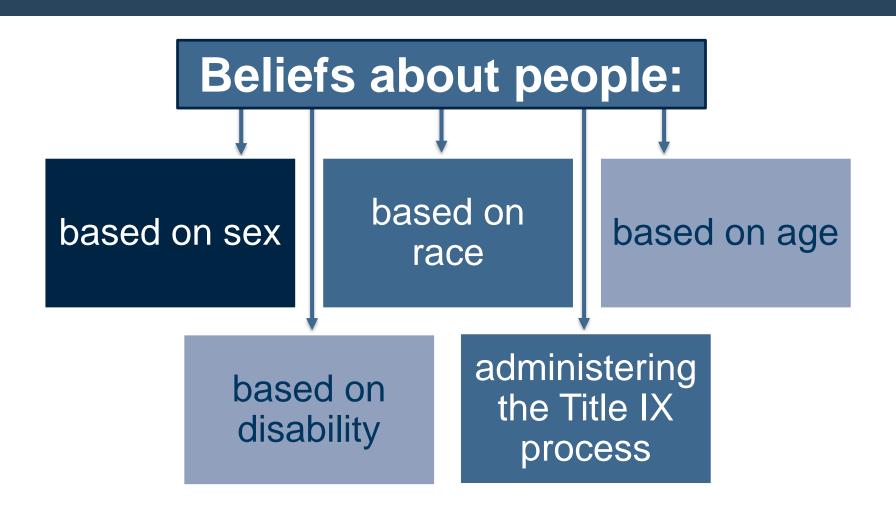


A Note About Trauma



- Assume all parties and witnesses may be dealing with trauma – from this or other incidents
- Meet them where they are
- Help them tell their story as part of the process
- Signs of trauma ≠ policy violation
- No signs of trauma ≠ no policy violation

Stereotypes Affect Response



Avoiding Sex Stereotypes



- "Must" not rely on sex stereotypes: Also helpful to avoiding prejudgment of facts, remaining unbiased and impartial
- Examples of sex stereotypes in comments (Preamble, p. 30253):
 - Women have regret sex and lie about sexual assaults
 - Men are sexually aggressive or likely to perpetrate sexual assault

Analyzing Sex Stereotypes



- Age of consent
- Dating vs. arranged marriages
- Attitudes towards homosexuality
- Attitudes towards intimate partner violence
- Cooperating with investigations
- Sharing personal information
- Reactions toward authority figures
- Reactions toward male vs. female

Culture Affects Response



- I won't report it if it doesn't feel wrong.
- I'll admit it because I don't understand it's prohibited.
- I won't report it if I would be a snitch.
- It's impolite to look you in the eye, so I'll look down the whole time.
- I deserved it. It's normal.
- Reporting this would result in serious consequences at home.



- Is your assessment based on your culture, or theirs, or both? (It shouldn't be.)
- Is your assessment based on stereotypes you hold based on sex? Race? Culture? Yours or theirs? (It shouldn't be.)
- Is your assessment based on their role (Complainant or Respondent)? (It shouldn't be.)



- Is your assessment based on a person you like or someone you identify with? (It shouldn't be.)
- Is your assessment based on a person "acting guiltily" by not making eye contact or fidgeting? (It shouldn't be.)
- Would you have done things differently?
- If so, SO WHAT?

Counterintuitive Response



- If they didn't act the way you might have, that doesn't mean it isn't true.
- Stop and consider carefully before you decide someone is lying because they responded in a way different from how you would have responded.
- Counterintuitive response has to be measured to another's perspective. Be careful to use a valid measurement.



Difficult Interviews



Difficult Interviews

(1 of 7)



- Emotionally charged
 - Safety first
 - Build trust
 - During the intro, the interview, the closing
 - Give options/control
 - Simple things where to sit
 - Big things whether to participate

Difficult Interviews

(2 of 7)



- Emotionally charged (continued)
 - Find common ground to build on
 - Proceed with caution and take breaks when needed

Difficult Interviews

(3 of 7)



- Challenging Questions
 - Ask the question, then show the evidence
 - Lay out the contradiction for them
 - "Help me understand…"
 - Think about the circumstances under which their story has changed. What else do you need to know to assist the decision-maker in assessing credibility?





- Fear of Retaliation
 - Reminder of the prohibition
 - Strategies for addressing retaliation if it occurs
 - If they are concerned they are the one to talk first, allay that fear if possible by sharing other information

(5 of 8)



- Threatening behavior
 - Is it truly threatening behavior, or just uncomfortable behavior?
 - Does your campus have a behavioral threat assessment team?
 - Encourage the person to seek resources early and often
 - Contact security or police for emergency situations
 - Bring a buddy so you can monitor emotional temperature

(6 of 8)



- Dissatisfaction with the Process
 - Talk through next steps
 - Explain the policy reasons behind the process in generalities
 - Discuss ways for them to engage and control their experience
 - Make sure your counselors are on the same page about the process
 - Evaluate supportive measures is this the disconnect?

(7 of 8)



- Advisor-Controlled
 - Review the role of the advisor in your policy
 - You need to hear the information in the party's own voice to help with credibility analysis
 - Let's take a break so you can speak freely with your client
 - If you continue to disrupt the interview, we're going to have to reschedule
 - Consult with your Title IX Coordinator

(8 of 8)



- Refusal to participate
 - Be a blank slate when talking with people
 - If you can share information about the reason for the interview, do so
 - Tell them the process is voluntary
 - Tell them they can leave if they want
 - Take whatever participation you can get interview, written statement



Review of Relevance for Investigators

What is Relevant?



From the Regulations...

No definition of relevance

But What is Relevant?





From the Preamble...

- The preamble discussion indicates relevance may include: evidence that is "probative of any material fact concerning the allegations." (Preamble, p. 30343)
- "[E]vidence pertinent to proving whether facts material to the allegations under investigation are more or less likely to be true (i.e., on what is relevant)" (Preamble, p. 30294)

Relevancy Visuals







Issues of Relevance (Review)



- The Rules of Evidence do NOT apply and CANNOT apply
- Cannot per se exclude certain types of evidence (lie detector tests, expert witnesses)

What isn't relevant?



- Information protected by a legally recognized privilege
- Party's medical, psychological, and similar records unless voluntary written consent
- Party or witness statements that have not been subjected to cross-examination at a live hearing**

Relevancy: Medical treatment and Investigations



Section 106.45(b)(5)(i): when investigating a formal complaint, recipient:

"[C]annot access, consider, disclose, or otherwise use a party's records that are made or maintained by a physician, psychiatrist, psychologist, or other recognized professional or paraprofessional acting in the professional's or paraprofessional's capacity, or assisting in that capacity, and which are made and maintained in connection with the provision of treatment to the party, unless the recipient obtains that party's voluntary, written consent to do so for a grievance process under this section."

Relevancy: Legally Privileged Information



Section 106.45(b)(1)(x):

 A recipient's grievance process must...not require, allow, rely upon, or otherwise use questions or evidence that constitute, or seek disclosure of, information protected under a legally recognized privilege, unless the person holding such privilege has waived the privilege.

Relevancy: Legally Privileged Information – What does this include?



- Preamble identifies medical and treatment records
- Jurisdiction-dependent
 - Attorney-client communications
 - Implicating oneself in a crime
 - Confessions to a clergy member or other religious figures
 - Spousal testimony in criminal matters
 - Some confidentiality/trade secrets

Issues of Relevancy: What isn't relevant? - Rape Shield Provision



- Evidence about complainant's prior sexual history (must exclude) unless such questions/ evidence:
 - are offered to prove that someone other than the respondent committed the conduct, or
 - if the questions/evidence concern specific incidents of the complainant's prior sexual behavior with respect to the respondent and are offered to prove consent.

Rape Shield Provisions

(Cont.)



- Rape shield protections do not apply to Respondents
 - Plain language of the regulations concerns "complainant's sexual predisposition or prior sexual behavior" only (34 CFR 106.45(b)(6)
 - "The Department reiterates that the rape shield language...does not pertain to the sexual predisposition or sexual behavior of respondents, so evidence of a pattern of inappropriate behavior by an alleged harasser must be judged for relevance as any other evidence must be." (Preamble, p. 30353)

Additional information for Investigators regarding relevancy



- There are more considerations for decision-makers regarding relevancy than investigators
- Of note, if a party or witness's statement is not subject to cross-examination at the hearing, the decision-maker cannot consider that statement**



Relevance and the Investigator

The gatherer of all relevant evidence

• Recipient must ensure that "all *relevant* questions and evidence are admitted and considered (though varying weight or credibility may of course be given to particular evidence by the decision-maker)." (Preamble, p. 30331)

Relevance and the Investigation and Report



Focus of Investigations (according to the Preamble):

• "The requirement for recipients to summarize and evaluate relevant evidence, and specification of certain types of evidence that must be deemed not relevant or are otherwise inadmissible in a grievance process pursuant to section 106.45, appropriately direct recipients to focus investigations and adjudications on evidence pertinent to proving whether facts material to the allegations under investigation are more or less likely to be true (i.e., on that is relevant.)" (Preamble, p. 30294)



Preparation for Practice Session

Witness Interview of Tessa



- Things you know:
 - Opposed to Premarital Sex
 - Report of Incapacitation
 - "Who, what, when, where, why, or how"
 - Did Michael know or should he have known that Tessa was incapacitated?



Intro Discussion with Tessa

Interview Script?

(This WILL be different for each institution and MAY evolve over time. One size does not fit all.)

- Introduction and discussion of process
- Amnesty?
- Prohibition on retaliation?
- Next steps in the process?
- What happens with the information shared?





Your mission – should you choose to accept it:

- Assume you have made your introductory remarks
- Interview Tessa about:
 - Report of Sexual Assault
 - Report of Incapacitation
- Be sensitive
- Be transparent



Debrief of Practice Session



Capturing Feedback

Opportunities for Feedback (1 of 2)



- Discretionary opportunities
 - After interviews
 - Not required, but may address issues earlier in the process and can help build trust
 - Be consistent
 - Within individual cases ("What we do for one, we do for the other")
 - Across your caseload





- Mandatory opportunities per Title IX regs
 - Time for parties/advisors to review evidence
 - 10 days to submit a written response, "which the investigator will consider prior to completion of the investigative report"
 - Time for parties/advisors to review the investigative report and respond in writing
 - At least 10 days prior to hearing

(34 C.F.R. §106.45(b)(5)(vi) and (vii))

Sending & Receiving Documents for Feedback



Sending:

- Allow for track changes?
- Send as PDFs?
- Watermarks?

Receiving:

- Track changes (preserve them)
- Edits via text
- A separate document or email



(1 of 3)



- Just change the interview summary or report?
 - Be careful
 - Depends on the feedback
 - Minor clarifications v.
 - Additional or revised information v.
 - A different account entirely
 - Document your edits and reasons therefor within the summary or report



Capturing Feedback

(2 of 3)

- Track changes
 - See prior slide for caveats
 - Save red-line version as a pdf?
 - Incorporate by reference
- Text message
 - Take a Screenshot and save to the file
 - Incorporate by reference

Capturing Feedback

(3 of 3)



- A separate document or email
 - Save document or email as a pdf
 - Incorporate into your version via footnotes?
 - Make sure to incorporate by reference so add a note to the summary or report – don't just attach it without referencing
 - Don't let this separate document get lost in your file! It may be critically important at the hearing.





- Remember...
 - "Prior to completion of the investigation report, the recipient must send to each party and the party's advisor, if any, the evidence subject to inspection and review in an electronic format or a hard copy, and the parties must have at least 10 days to submit a written response, which the investigator will consider prior to completion of the investigative report."
- Make sure the investigation report reflects your consideration
 - Don't just go through the motions

Managing the Evidence Review & Feedback Process (1 of 5)



- Do you have a system in place to share evidence and the report? Do you like it?
 - Electronic format or hard copy
 - Method to limit ability to copy, print, save, download?

Managing the Evidence Review & Feedback Process (2 of 5)



Scheduling

- Is this your job? Your Coordinator's job?
- How do cases flow through your process, timing-wise?
 - Pre-hearing conferences
 - Other steps specific to your process?
- Create a flowchart or calendar for yourself

Managing the Evidence Review & Feedback Process (3 of 5)



- New information and requests for further investigation
 - Will be a fact-specific analysis
 - Work with your TIXC and maybe legal counsel
 - If this involves issues of relevance make sure you are at the table

Managing the Evidence Review & Feedback Process (4 of 5)



- New information and requests for further investigation (Cont.)
 - Balancing the concerns of a thorough investigation against concerns of timing and process
 - No easy answers
 - Document your decisions
 - Be transparent and "show your work" in the report

Managing the Evidence Review & Feedback Process (5 of 5)



- Tie up as many loose ends as possible before the hearing
 - Remember you may have blind spots that already require some attention in the hearing
 - Issues of credibility should be saved for the hearing, but
 - Remember that you are the gatherer of all relevant evidence
 - Don't leave the "gathering" part to your Decision-Maker



Additional information available at:

Title IX Resource Center at www.bricker.com/titleix

Find us on Twitter at @BrickerHigherEd



Questions?